

BOWTIE 101 october 2023, volume 12 **Chevy trivia** What was the displacement of Chevrolet's first V-8? *Answer on page 4*


Monthly VCCA Meeting – Arroyo Grande (August 5)

We had 20 attendees at our central coast meeting this month, held for the first time at Arroyo Grande Chevrolet. This proved to be a wonderful venue with plenty of room and comfortable accommodations for us to communicate easily. Cheers to Nathan Beebe for allowing use of Chevy's facility for what we hope may become our forever home.



Sal Salvador Tour – Morro Bay (August 15)

Hi everyone, well here are the pictures that I took this morning in Morro Bay. We had twelve members show up for this tour. We met at the museum parking lot and walked over to the ship. It was somewhat organized, but we all made it on at 10:30. We toured the ship and then walked over to Dockside for lunch. After lunch we walked back to the Maritime Museum and toured there. In my pictures today I included some older pictures of the Avalon. Wow, what a difference. Look at the first picture and then the last to compare. A beautiful day, great friends. If you missed this one, be sure to look for the next tour. Enjoy the ride, Sal Orlando





















Cars Offered at the Mecum Auction - Monterey (August 17-18)

I was fortunate to attend Mecum Auction in Monterey Thursday and Friday. A "Fairy Tale" look at spectacular examples of cars that are way above my pay grade. Notice the 1957 Chevy 150 offered for sale from the Reggie Jackson's collection; 283 dual quad, batwing equipped. WOW! By Steve Cochran







Chevy Trivia answer: Chevy's first V8 was a 288 cubic inch


Chevy Trivia What was the last model year of production for the Chevrolet Lakewood? *Answer on page 17*





Central Coast VCCA - October 2023, Volume 12

Why it's important to bringing kids to car shows



Kids today live in an environment where the cyber-world increasingly dominates their attention span. The unfortunate reality is this often leads to disconnecting them with the real world around them. Without guidance or encouragement from us they may lose their curiosity or admiration for what might become a passion and a form of expression they could develop into meaningful ambitions. They were born into an existence where they must make decisions between the actual world and the cyber-world. As they develop and learn, their experiences will determine what they will hold as values. Our mission as adults is to help guide kids toward worthwhile experiences.

One of the most tangible things you can do to instill a strong dose of reality upon a kid is take them to a car show filled with old cars. There are so many things to be admired, learned and emersed in that you could fill volumes on this topic. Kids need to see old cars on the road and not in a video game like Grand Theft Auto where they get to pretend to drive animated cars. We live in a time where cars have been reduced to bit players in video games and the desire to have a real-world car experience has not been on the radar for an entire generation. Instead, the newest generations prefer to live in a fake world with no real desire to test the boundaries of the real world behind the wheel of a real car. Sadly, many are confined to public transportation and haven't experienced driving a car on the open road nor the adventures with real people along the way and comradery experienced with fellow travelers.

Car shows are filled with sights, sounds and smells that can never be re-created by a video game or social media. For example, the feel of riding in a car with the rumble of a motor running a bare minimum of exhaust is well beyond the reach of even the most creative video games. The thrill of for the first time letting the clutch out on a car with a manual transmission. The excitement of physically meeting new people who may become your life-long friends. As a kid one of the things that intrigued me from an early age was car spotting. I was enthralled by the variety of shapes, colors and ornamentation on the early cars. Also, whenever my dad needed a replacement part that he couldn't find new, I was always game for tagging along to the junkyard; those were the days. Car shows are one of the few place nowadays where kids can be exposed to such a vast array of automobile adventurousness.

The older cars are also works of art. From a design and artistic standpoint there is so much to be admired and learned from the classic era of autos. Kids may get inspired in honing their drawing or photo skills. Car shows may inspire an interest in our historical technology evolution. The mechanical bug may bite calling a young person to turn wrenches on their bicycle which could lead to pursuing engineering technology or design as a vocation.

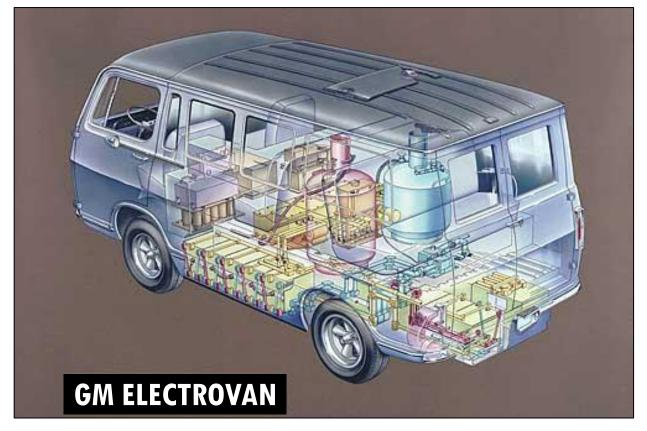
Car shows allow kids to meet real people and engage in real conversations instead of text messages. They will spend time around car girls & guys, learn about a real world of actual accomplishment with a completed car project, and not a fantasy world where the high score in a video game is grossly misrepresented as an accomplishment.

Mid-State Cruizers Annual Lake Park Car Show - Atascadero (August 19)

Rob & I arrived at 8:00 AM to beat the entry line queue; Wrong! Still the same excruciating procession of waiting for the photographer to take a picture of your car. Rob nicked this the "radiator test". Other than that, this great event was spectacular with more cars than past years and dug the perfect weather in a shady setting. Met up with Don & his '57, Jim Perry & Teddy. I recommend you attend this next year. A relaxed family setting and super friendly crowd.



Hydrogen Propulsion Circa 1966: The GM ELECTROVAN



It looks like a harmless 1966 GMC Handivan hiding a whiskey still, but it's really a 57 year old antecedent to modern fuel-cell vehicles. It's the GM Electrovan, one of the first experiments in using hydrogen to propel a car -- a swashbuckling exercise marked by exploding storage tanks, leaking electrolytes producing brilliant sparks and strange orders to GM's purchasing department for fire retardant and a horse trough big enough "for a man to lie down in." It was based on a similar system used in Gemini spacecraft, which produced drinking water for astronauts in addition to electrical current. Unfortunately, it required lots of precious metals as well as highly pressurized hydrogen and oxygen (modern systems can use outside air), and the space of a van to install, and the project was abandoned. Photos of the prototype were taken as part of the <u>Petersen Museum's</u> "Propulsion after Petroleum" exhibit as a long-forgotten artifact that allows GM bragging rights as the first developer of hydrogen cars.



Day of Hope Parade – Santa Maria (August 23)

It's Mission Hope Cancer Center's most treasured tradition of the year! The 10th annual Day of Hope, in partnership with the Santa Maria Times and Marian Regional Medical Center, is one of the most significant fundraising events in the Santa Maria Valley. The Day of Hope event hosts more than 40 teams of community members who come together to raise critical funds to support the local cancer patients in need at Mission Hope Cancer Center. This year's Ambassador, cancer survivor Andrea Sauceda, was present with husband Joey. Our club was summoned by Teddy to participate, so we (Cochran, Perry, Miller, Robinson & MacDonald) assembled at 10:00 AM in the Santa Maria Fairpark. We met some new prospective club enthusiasts and caught up with recent activities. This event was well organized and many of the participants were survivors. The parade of nearly 100 vehicles commenced at 11:00 AM via Broadway, onto Hwy 166 and circled the Mission Hope Cancer Center. SMPD also contributed support with a motorcycle escort to maintain our formation safely. Following the parade, we beelined to The Pantry for lunch. This event is for a great cause, and we will attend next year. The record-breaking total for this year was \$373,620.05.



Pinedorado Car Show – Cambria Vets Hall (September 3)

This was a great show on Labor Day Weekend hosted by the Lions Club with food, crafts & plenty of distractions to entertain anyone who brought kids; but believe me there were more than enough cars to be seen. The day generated exceptional weather and we met up with Chris Collins and his '64 Malibu. It was an enjoyable vibe and the crowd seemed to be filled with people who really appreciated the sights to be seen. There was lots of space around the rows of cars to navigate without feeling crowded. We highly recommended this event.

























By: Mark Rosenthal & Steve MacDonald



What is vapor lock?

It is as the name implies, when your fuel vaporizes before reaching the carburetor, thus locking the entire system bringing it to a stop. Vapor lock happens with our vintage Chevys that contain a naturally aspirated system like a carburetor and mechanical fuel pump.

What Causes Vapor Lock?

Carbureted vehicles suffer from this because the mechanical fuel pump sucks gas from the tank and pumps fuel at low pressure (2-5 psi) to the carburetor. The fuel lines from the tank may be routed too near hot components

such as exhaust pipes or manifold. Also, the mechanical fuel pump is bolted directly to the engine which also produces heat. Vapor lock happens when your car's fuel gets too hot and vaporizes at the fuel pump. If the outside temperature is high enough, or if the engine is running too hot, vapor lock can result. Once the fuel vaporizes it can no longer be compressed, and therefore cannot be pumped to the carburetor. In contrast with fuel-injected engines, the pump is housed in the gas tank. The pump and fuel runs cool because it's kept cooled by fuel and the system remains highly pressurized (30-80 psi) depending on the system which pushes fuel, preventing the likelihood of fuel vaporization and causing vapor lock. Also, today's fuels have a much lower boiling point than in the past making the fuels more volatile.

Vapor Lock Symptoms

The most common symptoms of vapor lock is a hard starting engine. You may also notice lean misfiring, or performance issues like slow acceleration or rough idle. If the vehicle suffers from vapor lock, it will create an interruption to the fuel delivery and may stop running within moments. Often you may experience it when you try to restart an engine that has heat soaked. The fuel system may then actually be hotter than prior to shutting off the engine.

Misfires

The engine needs the right air-to-fuel ratio (13-15:1), or more parts air:fuel thus causing lean misfire to continue working as intended. Vapor lock interrupts this supply, causing the engine to run lean.

Poor Performance

When the engine doesn't get enough fuel, it's referred to as being starved. Just as we don't perform well without food (fuel), the car isn't going to run correctly without its fuel source. Vapor lock situations lead to poor acceleration and hesitation, even if you are pushing hard on the gas pedal. You might also notice a drop in fuel efficiency because of the malfunctioning operation or complete engine dying and not restarting.

Steps to Avoid Vapor Lock

1. Use Heat Barriers – First course of action

Heat insulated cloth costs have gotten more expensive but can be effective and straight forward to install. This aftermarket accessory keeps heat away from the fuel lines and other fuel-related parts. In general, it is the chosen method when trying to prevent vapor lock. Plus, you can use excess material on other parts of the vehicle. Use heat shields where possible to protect the fuel lines.




Insulation added to Corvette Tri-Power carburetors

2. Add Electric Fan

With an aftermarket electric fan that blows air into the front of the radiator, you can help reduce the risk of vapor lock. With cooling fans running automatically, you can effectively lower the engine heat. Because we know that heat leads to vapor lock, any way to reduce it helps. Plus, if you can keep the fuel lines cooler, the engine should keep running as it should.

3. Add Electric Fuel Pump

Put an electric fuel pump in your system to supply fuel from the fuel tank to your mechanical fuel pump. Have this wired so that it can be activated "on demand" if you experience symptoms requiring a resolution to the conditions of your fuel supply and help prevent vapor lock. Since a mechanical pump works on the principle of



sucking fuel from the tank, adding an electric pump upstream provides a pressure source to the mechanical pump and reduces the tendency of fuel vaporizing before the carburetor.

4. Inspect the Fuel Line

Examine the fuel line for proximity to heat generating components such as exhaust sources or other heat carrying lines. The fuel line may need wrapping with insulated cloth or consider an alternate way to route it to or from the fuel pump to isolate it from heat sources. Also check for kinks in the line that may be blocking flow.

5. Install an insulated carburetor spacer

A phenolic resin spacer will reduce the effects of heat soak from manifold to carburetor due to its low thermal conductivity. This reduces the chance of vapor lock and helps performance by keeping the air/fuel ratio cooler; but should be used in conjunction with fuel line insulators.

6. Attach wood clothes pins to the carburetor fuel line

Since wood has minimal thermal conductivity, this helps to isolate heat from the engine. And it's a completely reversible experiment.

Cost to Break Vapor Lock

You may be able to break vapor lock if it occurs without the help of a professional repair shop. Start by putting cool water on the fuel lines and fuel pump to break vapor lock instantly. To accomplish, take a cool soaked towel and place it over the fuel pump. Make sure the ignition is off. As the pump and lines cool down, the fuel condenses back into liquid form, making it easier to start the engine.



Then you can turn the key on and try to start the vehicle while you push the gas pedal down to the floor; i.e. "wide open throttle" or "clear flood" position. You should keep the accelerator down and turn over the crank until you get the vehicle running normally; but no more than 5-7 cranks per attempt. You do not want to overheat the starter or wiring. If it starts, at first the engine might sputter but you should hear additional smoothness as the vapor lock clears up. If you continue to deal with a vapor lock situation and cannot figure out how to repair it, you should consult with a professional.

Shop Tools & Tricks

LOCKJAW Ratcheting Flare Nut Wrench

TECH



Push on and pull off feature allows the tool to be used with one hand. Works on both metric and SAE fasteners in one tool. Unique ratcheting feature allows the user to ratchet around the nut without having to remove the tool from the nut. Innovative head design gives the tool unrivaled gripping strength.

1/2 In. Torque Limiting Extension Bar Set, 10 Piece



Use these torque extension bars to prevent over-tightening of lug nuts. Designed for use with standard or thin-wall sockets, each torque extension bar is color-coded and engraved with torque range for quick reference. The extension bars work with any impact wrench, even those with an extended anvil. A handy carrying case is included.

Vyper Industrial – American Made Shop Chairs to Prevent Back Pain and Tipping



The one shop seat that won't bite you in the ...

We've all used a plastic milk crate, a five-gallon bucket, or in the worst-case scenario, we just sat on the floor of the garage or the driveway while we were working on our car or truck. Well, we can tell you those days of sitting on broken office chairs with one wheel missing is over, thanks to Vyper Industrial custom shop seats. New at 2023 SEMA; <u>article</u>.



Seam Cutter

Use a seamstress tool to safely split wiring looms down the middle (so you can easily trace wires). It makes quick work of splitting the rubber tubing around wires in cars so you can more easily diagnose what's wrong.

ICON Extra Long Professional Double Box Flex Ratcheting Wrench Set, 5 Piece



When you need to get access to a bolt in a tight spot with no room for a socket and drive ratchet, these wrenches can save the day. They are capable of fitting deep in your engine compartment and require minimal clearance. Also, they pivot at the end to navigate components that may interfere with your access.

<u>RhinoRamps vehicle ramps</u>



Portable automotive ramps with a rugged and structural design. Provides reliable and convenient access to the underside of your vehicle as well as flexability for maximum storage space. CoreTRAC non-skid base helps reduce slippage. 17 degree incline provides easy use for low clearance vehicles. 12,000 pound GVW (gross vehicle weight) capacity. For use with tires up to 9" in width.

Tour of Fred Lange Restorations – Santa Maria (September 20)

On Wednesday, ten members of VCCA Central Coast toured <u>Fred Lange Restorations</u> on Tepusquet Rd. about 17 miles east of Santa Maria, CA. Fred Lange is a Custom Bike Builder of "Pre-School" Early American made Antique Motorcycles. According to his website, his business, Fred Lange Restorations, is "A place where Magic happens." Located on the Central Coast of California Specializing in the Restoration of Antique Harley Davidson and Indian Board Track Racers. Also specializing in a complete line of Replacement and Restoration parts. *Resurrecting the Past and Preserving the Future.*

The two-hour tour began in the assembly room of the shop building, where half a dozen or more motorcycles, in various stages of assembly, were on display. We proceeded through several other rooms including the machine shop and engine room, with Fred giving an ongoing commentary about the history of his business, past and current projects, famous clients, the performance and successes of his bikes in events like the Cannonball Run, and more. Next, we toured the garage/museum building which held over a dozen classic vehicles including a '36 Buick, a pair of Dodge Vipers, several military trucks and others. After that, we strolled to the main house for a picnic lunch of burgers, baked beans, salad and cookies, courtesy of VCCACC. Thanks to Jim Perry for helping to arrange this event and making the perfectly grilled cheese-burgers.

And a sincere thank you to Fred and his wife Becky for their generous hospitality. By Vince Petrie.













































Becky Lange














Grill Master Perry

Lighten Up



Vendors our members recommend

Cottage

Santa Barbara Hospital

CALDERON TIRES

Custom Wheels, Brakes & Alignment

(805) 925-5757

333 S. Blosser Rd. • Santa Maria, CA 93454

Health

TORRO'S







Farias Automotive General Vintage Auto Repair Santa Maria

<u>Central Coast Springs</u> <u>Santa Maria</u>











Arroyo Grande Import Automotive Mercedes, Japanese, Korean Smog Check



News & Information

G&D MAGAZINE September 2023 issue has been published, October coming soon





McPhearson College in Kansas

The Only School in America To Offer a 4-Year Degree in Vintage Car Restoration Teaches How To Rebuild a Car From The Ground Up



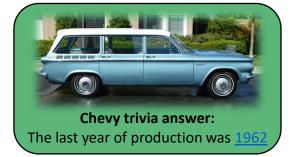


1967 Chevelle Revival



The 2023 Great Race





2023 Camaro Nationals



Vikings Classic Car Show, Solvang





Corvair Car Show

Thanks to everyone who came out for the Central Coast Corsa Vairfest Car Show! It was such a great day, and the cars were amazing. We would like to give special thanks to Vince Petrie and Jim Pennell for all their hard work in organizing the event. We are excited to announce that, due to the wonderful generosity of the participants and attendees, \$1380.00 was raised for Friends of 40 Prado. The donation is being made in memory of Craig Foch.



Donations/Volunteer Opportunities

To make donations or to find out more about Friends of 40 Prado, go to **friendsof40prado.org** or follow us on Social Media. To volunteer, please call (805) 544-4355 x121 or email **volunteer@capslo.org**.

Motor Vehicle Owners' Right to Repair Act

The Motor Vehicle Owners' Right to Repair Act, sometimes also referred to as Right to Repair, is a name for several related proposed bills in the United States Congress and several state legislatures which would require automobile manufacturers to provide the same information to independent repair shops as they do for dealer shops.

Versions of the bill generally have been supported by independent repair and after-market associations and generally opposed by auto manufacturers and dealerships. It was first considered at the federal level in 2001, but no provisions were adopted until the Massachusetts legislature enacted Right to Repair bill H. 4362 on July 31, 2012. This law was passed in advance of a binding ballot initiative referendum which appeared on Massachusetts's statewide ballot also on November 6. The measure passed with 86% voter support. Because there were now two different laws in effect, the Massachusetts legislature enacted a bill, H. 3757 to reconcile the two laws. That bill was signed into law on November 26, 2013. Early in 2014, the Automotive Aftermarket Industry Association, Coalition for Auto Repair Equality, Alliance of Automobile Manufacturers, and the Association for Global Automakers signed a memorandum of understanding that is based on the Massachusetts law and which would commit the vehicle manufacturers to meet the requirements of the Massachusetts law in all fifty states.

In February 2019, the Right to Repair Coalition started a new public awareness ad campaign to update the Right to Repair Law which members claim is at risk because of wireless automotive technology which could limit independent repair shop's access to information which dealerships receive.

Why Congress is considering a 'right to repair' law for car owners

Consumer Reports August 15, 2023





When your 'check engine' light comes on, you might not know what's wrong, but your automaker does—and it doesn't have to share that information with you. Wireless technology allows automakers to be the gatekeeper of your car's information. There's a bill in Congress that will change that. A few states already have similar laws. It's known as the "right to repair."

Right to repair is supported by organizations like Consumer Reports. It gives customers information about their vehicle. That way, consumers have a choice on where to go for repairs. Leaders with the Auto Care Association say having options saves money.

"Through our research and surveys we have conducted, the cost of repair is, on average, 36% less in the independent aftermarket rather than the dealership," said Bill Hanvey, the president and CEO of the Auto Care Association.

The National Automobile Dealers Association opposes the right to repair. In a statement on its website, it says aftermarket companies, like repair shops, "gain access to automakers' proprietary information," which it says can create "new privacy, vehicle security and safety risks."

The security issue is kind of a red herring. Repairs shops just need the data required to fix your car; they're not rewriting the car's software. What's really dangerous is people driving unrepaired cars because they can't afford to take them to the manufacturer.

NADA says necessary information to repair vehicles is already available, but service techs tell Consumer Reports it's not enough and is confusing.

The right-to-repair issue goes beyond cars. You can run into the same problems when trying to fix your electronics.

Brooks Burgers – SLO (September 23)

Brooks Burgers and British Sports Cars of SLO hosted this event at SLO Public Market which was open to makes other than just British. What a cool show of about 70 cars with perfect weather, lots of shade trees, and cars and models you don't normally see. It was for sure the British Invasion of SLO; a town known for almost no car shows. And this new barely advertised event did it well. Thanks go to Brooks Burgers owner Marshall Williams for helping to put this on, and for Christine's energy at organizing this event. Our club brought a few heavy hitter UK cars for a total of 3, plus 4 from US manufactures. Omar Aviles took home an award that day for his Roman Red C1 Corvette. Also, thanks to Dean & Pam Berto for letting us know about this fun show. Brooks burgers are some of the BEST.





Pam (R) in front of Rich's '37 and next to Dean's '33 Rolls





Pam's '87 Grand National



Omar with his '62 Vette & Mark's '89 XJS-V12



Steve's '55 & Steve's '64









Ralph Gorton with his '23 Vette



Steve & Dean





CCR Anniversaries



5 Years Michael Weston Teddy Broussard Anthony Palazzo Oct 19

13 Years Oct 1

18 Year Jim Karras Sep 1

21 Years Darold Shirwo Sep 1

51 Years Steve Rosenberg Oct 1




Signed, numbered & sealed 18" x 24" NOS posters from 30 years ago. Artist David Doherty. \$75 each in original packaging with artist's summary. Proceeds will be donated to the SLO Food Bank. Contact Steve MacDonald 949/290-3699; <u>macdonaldsteve55@gmail.com</u>





Signed, numbered & sealed 18" x 24" NOS poster from 30 years ago. 1957 Chevy is 20" x 24". Artist Ken Eberts. \$75 each In original packaging with artist's summary. Proceeds will be donated to the SLO Food Bank. Contact Steve MacDonald 949/290-3699; macdonaldsteve55@amail.com





GM small block valve covers set in original box, \$200 Contact Sal Orlando 408/892-1919; orlando1760@gmail.com



'62 Corvette steering wheel, \$250

250 Contact Sal Orlando 408/892-1919; <u>orlando1760@gmail.com</u>







'68-'72 Camaro-Nova Rally wheels and early '60's Truck rat rod ready dog dish wheel covers. Contact Mark Rosenthal 805/440-9557.





Assorted wheel covers; 3/4 Ton Early '70's, 1/2 Ton '62-'63, '64-'65, '67-'73, '69-'72, & Tri-Five car. C10 3rd generation original fender set; straight & rust free. Contact Mark Rosenthal 805/440-9557.



Points of Interest



Santa Barbara Museum of Natural History

Features exhibits on anthropology, invertebrate and vertebrate zoology, library/archives, and antique prints. Visit the following ongoing exhibitions; The Prehistoric Forest, Mammal Hall, Minerals, Art Gallery, Bird Hall, Gladwin Planetarium, Sukinanik'oy Garden of Chumash Plants, Space Sciences, and Chumash Life. Open everyday 10:00 AM – 5:00 PM, closed Tuesday. **Chevy trivia**

Which of these was not an option on Chevy cars in 1957? Turboglide transmission, oil bath air cleaner, turn signals, or locking gas cap? Answer page 33



Click here for brochure.



Register here.

Santa Ynez Valley Garage Tour

October 8, 2023 | 10am-2pm Santa Ynez Valley High School Auto Shop ("Pirate Garage"), 2975 Hwy. 246 in Santa Ynez BBQ tickets \$10/person

Free and open to general public. Sign up for the Poker Run to take your chance at winning prizes. Stick around for a BBQ at 1pm, as well as a tour of the auto shop. Proceeds benefit the Pirate Garage.

RSVP

For more information.





OCTOBER 14 & 15, 2023 Santa Maria Airport SCOUNT TICKETS ON SALE

Here Comes AirFest

Don't Miss This Incredible Air Event at the Santa Maria Airport October 14 and 15, 2023

Planes of Fame is proud to present the Central Coast AirFest for 2023. This exceptional air show, featuring aircraft from the United States Air Force, the United States Navy, top rate aerobatic performers plus an incredible array of Warbirds from aviation history is a must see!

This two-day event is being held in the beautiful central coast region of California at the Santa Maria Airport. In addition to an outstanding aerial display - including most of your Planes of Fame favorites, there will be aircraft rides, fun for kids, food and drink - all in a family friendly atmosphere. Special discount tickets are on sale (Museum Members get deeper discounts!). Don't delay - this event could sell out!

Get tickets here.



Register here.



33rd Annual CAYUCOS Car show! Saturday, November 4th 2023 -

RAIN OR SHINE

GET YOUR ENGINES READY AND MAKE YOUR RESERVATIONS NOW FOR THE ANNUAL CAYUCOS CAR SHOW. ENJOY A LIVE BAND UNDER THE SUN, A BEER GARDEN AND BBQ WHILE CHECKING OUT BEAUTIFUL CLASSIC CARS THROUGH DOWNTOWN CAYUCOS, JUST A BLOCK UP FROM THE BEACH.

FOR QUESTIONS

Please contact CayucosCarShow@gmail.com or call (805) 305-5410

Sponsors:

Budweiser - Pacific Beverage - Enns Construction - Nelson's Garage Sea Shanty Restaurant - Seaside Motel

+ Cayueos Barber and Beauty Shop Lee Borchard Concrete + Pacific Heating and Sheet Metal

Westside Auto Parts + Reeves Auto Repair + Just Porch It

Register here.

Central Coast VCCA - October 2023, Volume 12





Vintage Chevrolet Club Of America

Area 1 All Chevrolet/GMC Show

Dell a Friend

	11/19/2023
When:	Sunday, November 19, 2023
Where:	burbank, California United States
Contact:	Steve Rosenberg <u>sfvregionvcca@aol.com</u> 805-379-9666
« Go to Upcoming Ev	<u>ent List</u>

November 19, 2023 | Burbank, CALIFORNIA Area 1 All Chevrolet/GMC Show hosted by the San Fernando Valley Region. National VCCA and PCC judging. Community Chevrolet, 200 W. Olive Ave. Entrants get a dash plaque, T-Shirt and one free lunch (extra lunch tickets sold at the show). Rain Date: November 26. Entry forms are available online at www.sfvregionvcca.com. For more info, contact Steve Rosenberg at 805-379-9666, SFVRegionVCCA@aol.com.

Register here.

Chevy trivia answer:

By 1957 turn signals were no longer an option, but standard equipment.




Current Car Culture Collectibles






Gorda Gas Station, Big Sur

1968 Camaro and 1955 Chevy Wagon at Big Sur. Town of Gorda is famous for it's jade and having "the most expensive gas station in the US". Los Osos artist John Ramos, Limited edition, signed and numbered glicee print, 20" x 30" \$400







Chevrolet History, 1929-1939

This fascinating chronicle follows America's main carmaker throughout one of the most dramatic periods in the manufacturer's history. It is a must for any Chevy enthusiast, as well as necessary reading for automotive historians. By John D. Robertson, Hardcover, 272 pages, 10.75 x 0.75 x 8.5 inches, pictures are B&W.

<u>The American Dream – Chevrolet Impala 1958-1970</u> <u>Those Were The Days</u>

This book examines the evolution of the popular Chevrolet Impala from the late 1950s stylish 'specialty' vehicle to become Chevrolet's best-selling, iconic model in North America. Published Aug 2020, paper back, 96 pages

1:24-Scale Tri-Five Chevrolet Bel Air Sculpture Collection

Limited-edition 1:24-scale recreations of '55,'56, and '57 Chevy® Bel Air® models with "chrome" accents and official emblems. Cars measure 8-1/4" L; display case measures 9-3/4" L x 13-1/2" H x 4-1/2" D. Issue One, 1:24-Scale 1955 Chevrolet Bel Air. Next to arrive will be Issue Two, 1:24-Scale 1956 Chevrolet Bel Air. Soon your collection will continue with Issue Three, Display Case, and will be complete with Issue Four, 1:24-Scale 1957 Chevrolet Bel Air.

BACK IN THE DAY



Mrs. Orcutt's Driveway

Event Calendar 2023

Oct 7, 9:30 AM
Oct 7
Oct 8
Oct 14-15
Oct 14
Oct 18, 8:00 AM
Oct 27, 12:00 PM
Oct 29
Nov 4, 9:30 AM
Nov 4
Nov 5
Nov 15
Nov 19
Nov 24, 12:00 PM
Dec 2; 9:30 AM
Dec 13
Dec 22, 12:00 PM

	Viking Charities Classic Car Show	
	OCVCCA All Chevy Car Show	
	Central Coast Air Fest	
	Cider Creek Bakery & Deli	
	VCCA Breakfast	
/	VCCA Lunch	
	16th Annual Car & Motorcycle Show by the Bay	
	Monthly Meeting	
	33rd Annual Cayucos Car Show	
	51st Annual Nojoqui Falls Fun Run	
	VCCA Breakfast	
	All Chevy/GMC Show	
N	VCCA Lunch	
	Monthly Meeting	
	VCCA Breakfast	
Л	VCCA Lunch	

Monthly Meeting

AG Chevrolet Dealership Solvang Connell Chevrolet, Costa Mesa Santa Maria Airport Paso Robles CJ's Café, AG Rancho Viejo, Nipomo **Baywood Park** AG Chevrolet Dealership Cayucos Solvang CJ's Café, AG **Community Chevrolet, Burbank** Rancho Viejo, Nipomo AG Chevrolet Dealership CJ's Café, AG Rancho Viejo, Nipomo



Planning Stages

Cold Springs Tavern lunch, Santa Barbara Schooners lunch, Cayucos River Grill at the Alisal lunch, Solvang Cambria Christmas Lights Tom Meleo's Collection, Lindsay Laetitia Vineyard & Winery, Arroyo Grande The Buckhorn Restaurant lunch, New Cuyama Center of Effort, Corbett Canyon

Chevy Trivia answer: The Chevelle wagon was introduced as the 3rd generation Nomad in 1968; albeit a 4 door.

Steve Cochran	Director	Anthony Palazzo	Secretary	Richard Miller	Activities Director
Teddy Broussard	Assistant Director	Sal Orlando	Photographer	Vince Petrie	Membership Chair
Eileen Cochran	Treasurer	Jim Karras	Webmaster	Steve MacDonald	Newsletter Editor